

#### **General Instructions**:

Do not spend time watching T.V or mobile.

- Go out and play.( Do not forget to wear masks)
  - Converse in English. Encourage the child to speak small sentences.
    - Eg. I am hungry/thirsty. I am playing/reading, watching TV etc.
    - Paste the pictures of Indoor and outdoor games in your scrap book.
- Revise all the work done till date in all the subjects and prepare for Assessment 3.
- Do the given activity work on A4 size sheets, subject-wise and keep it in separate
- folders. Remember to write your Name, Class and Section.

# ACADEMIC LEARNING

### <u>English</u>

2.

## Learn and write:

- Write Aa To Zz letters in note book(Cursive).
- Read Three and four letter words.



### Fill in the blanks with this and these.







3. \_\_\_\_\_\_ are my toys.


\_\_\_\_\_is my house.

is my pet.

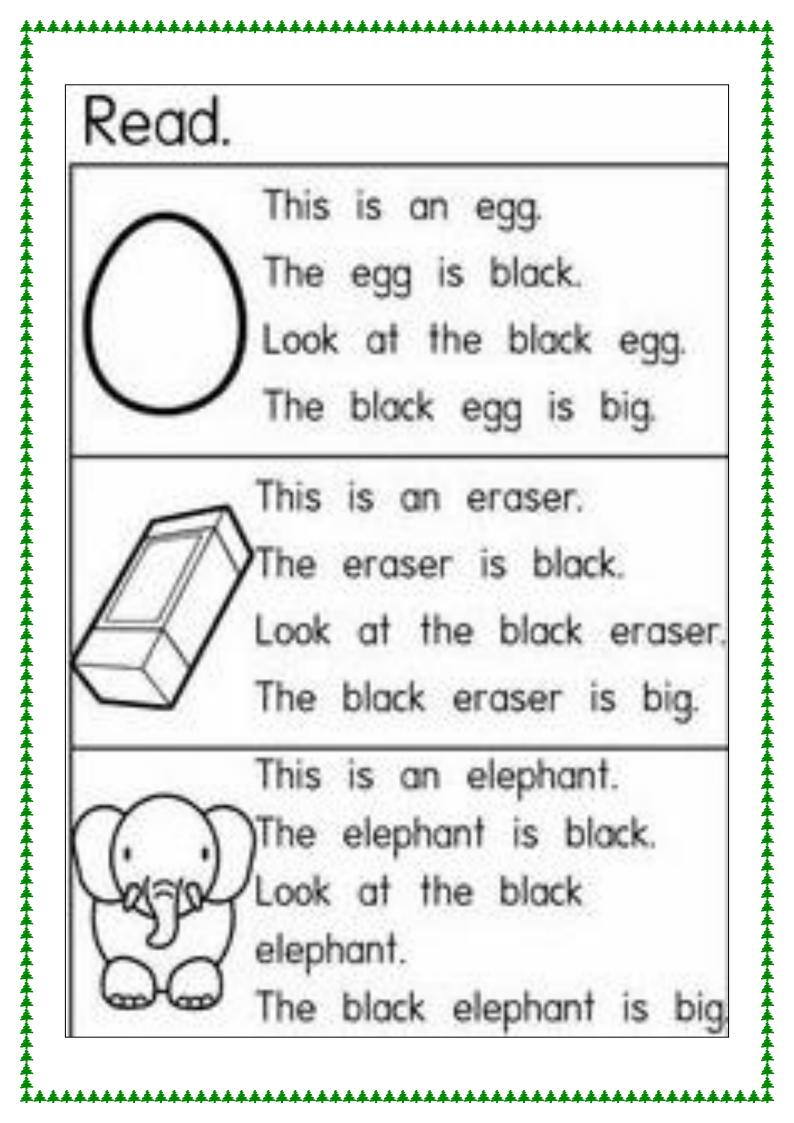




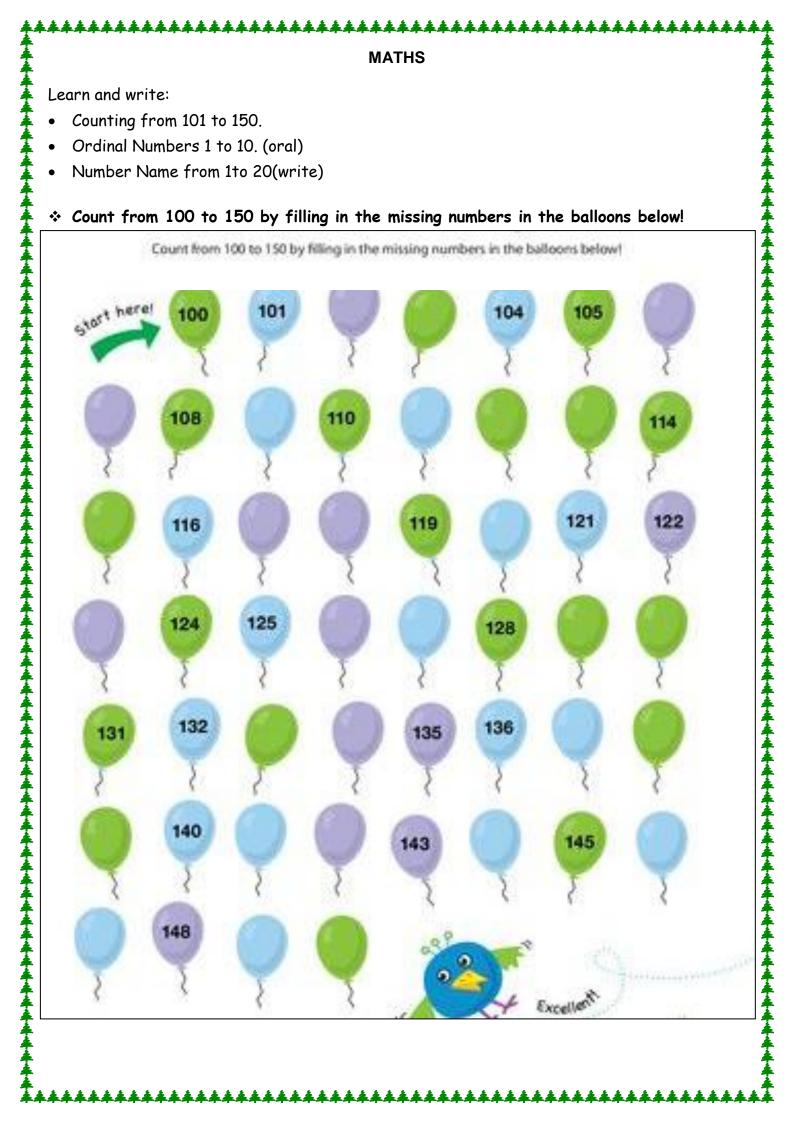





This is an apple. The apple is red. Look at the red apple. The red apple is big. This is an ant. The ant is red. Look at the red ant. The red ant is big. This is an axe. The axe is red. Look at the red axe. The red axe is big.

















#### https://youtu.be/sdi\_MazN4Lw

- To follow this link press ctrl + click
- Swar matra ke ruup mein. Art and activity work